

# NPN SILICON EPITAXIAL TRANSISTOR 2SC4783

# NPN SILICON EPITAXIAL TRANSISTOR

# DESCRIPTION

The 2SC4783 is NPN silicon epitaxial transistor.

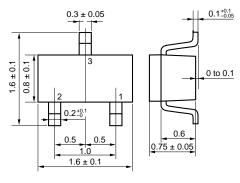
#### FEATURES

- High DC current gain: hFE2 = 200 TYP.
- High voltage: VCEO = 50 V

#### ABSOLUTE MAXIMUM RATINGS (TA = 25°C)

Vсво	60	V	
Vceo	50	V	
Vево	5.0	V	
IC(DC)	100	mA	
C(pulse)	200	mA	
Р⊤	200	mW	
Tj	150	°C	
Tstg	–55 to + 150	°C	
	VCEO VEBO IC(DC) IC(pulse) PT Tj	VCEO         50           VEBO         5.0           Ic(DC)         100           Ic(pulse)         200           PT         200           Tj         150	VCEO         50         V           VEBO         5.0         V           Ic(DC)         100         mA           Ic(pulse)         200         mA           PT         200         mW           Tj         150         °C

# PACKAGE DRAWING (Unit: mm)



1: Emitter 2: Base 3: Collector

**Notes 1.**  $PW \le 10 \text{ ms}$ ,  $Duty Cycle \le 50\%$ 

**2.** When mounted on ceramic substrate of  $3.0 \text{ cm}^2 \times 0.64 \text{ mm}$ 

## ELECTRICAL CHARACTERISTICS (TA = 25°C)

CHARACTERISTICS	SYMBOL	TEST CONDITIONS		TYP.	MAX.	UNIT
Collector Cut-off Current	Ісво	Vcb = 60 V, IE = 0			100	nA
Emitter Cut-off Current	Іево	VEB = 5.0 V, Ic = 0			100	nA
DC Current Gain <sup>Note</sup>	hfe1	Vce = 6.0 V, Ic = 0.1 mA	50			-
	hfe2	Vce = 6.0 V, Ic = 1.0 mA	90	200	600	-
Base to Emitter Voltage <sup>Note</sup>	VBE	Vce = 6.0 V, Ic = 1.0 mA		0.62		V
Collector Saturation Voltage Note	Vce(sat)	Ic = 100 mA, Iв = 10 mA		0.15	0.3	V
Base Saturation Voltage Note	V <sub>BE(sat)</sub>	Ic = 100 mA, I <sub>B</sub> = 10 mA		0.86	1.0	V
Gain Bandwidth Product	f⊤	Vce = 6.0 V, Ie = -10 mA		250		MHz
Output Capacitance	Cob	V <sub>CE</sub> = 6.0 V, I <sub>E</sub> = 0, f = 1.0 MHz		3.0	4.0	pF

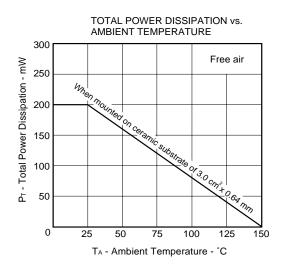
Note Pulsed: PW  $\leq$  350  $\mu s,$  Duty Cycle  $\leq$  2%

#### **hfe CLASSFICATION**

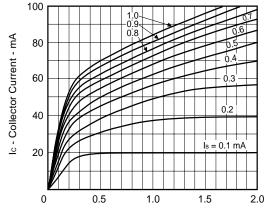
Marking	L4	L5	L6	L7
hfe2	90 to 180	135 to 270	200 to 400	300 to 600

The information in this document is subject to change without notice. Before using this document, please confirm that this is the latest version. Not all devices/types available in every country. Please check with local NEC representative for availability and additional information.

# TYPICAL CHARACTERISTICS (TA = 25°C)

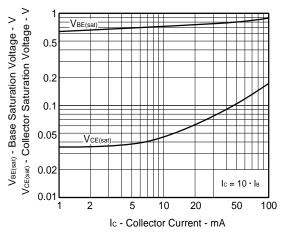


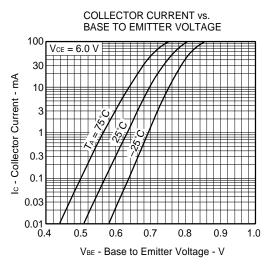




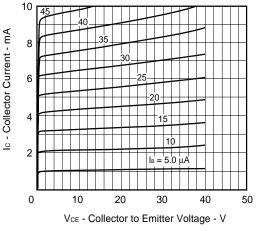
VCE - Collector to Emitter Voltage - V

COLLECTOR AND BASE SATURATION VOLTAGE vs. COLLECTOR CURRENT

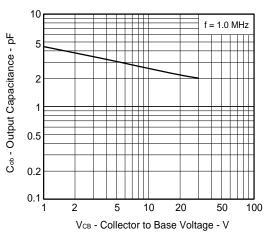


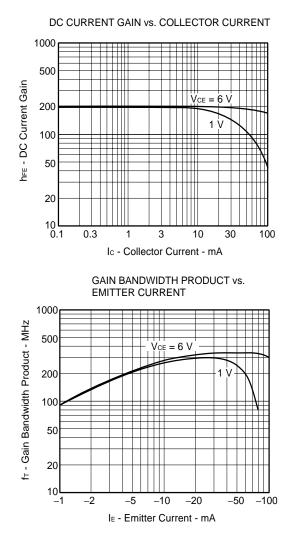


COLLECTOR CURRENT vs. COLLECTOR TO EMITTER VOLTAGE

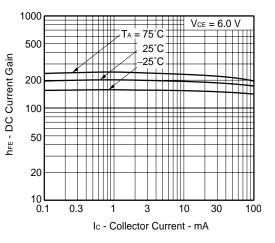


OUTPUT CAPACITANCE vs. REVERSE VOLTAGE





DC CURRENT GAIN vs. COLLECTOR CURRENT



The information in this document is current as of July, 2001. The information is subject to change
without notice. For actual design-in, refer to the latest publications of NEC's data sheets or data
books, etc., for the most up-to-date specifications of NEC semiconductor products. Not all products
and/or types are available in every country. Please check with an NEC sales representative for
availability and additional information.

- No part of this document may be copied or reproduced in any form or by any means without prior written consent of NEC. NEC assumes no responsibility for any errors that may appear in this document.
- NEC does not assume any liability for infringement of patents, copyrights or other intellectual property rights of third parties by or arising from the use of NEC semiconductor products listed in this document or any other liability arising from the use of such products. No license, express, implied or otherwise, is granted under any patents, copyrights or other intellectual property rights of NEC or others.
- Descriptions of circuits, software and other related information in this document are provided for illustrative
  purposes in semiconductor product operation and application examples. The incorporation of these
  circuits, software and information in the design of customer's equipment shall be done under the full
  responsibility of customer. NEC assumes no responsibility for any losses incurred by customers or third
  parties arising from the use of these circuits, software and information.
- While NEC endeavours to enhance the quality, reliability and safety of NEC semiconductor products, customers
  agree and acknowledge that the possibility of defects thereof cannot be eliminated entirely. To minimize
  risks of damage to property or injury (including death) to persons arising from defects in NEC
  semiconductor products, customers must incorporate sufficient safety measures in their design, such as
  redundancy, fire-containment, and anti-failure features.
- NEC semiconductor products are classified into the following three quality grades:
   "Standard", "Special" and "Specific". The "Specific" quality grade applies only to semiconductor products
   developed based on a customer-designated "quality assurance program" for a specific application. The
   recommended applications of a semiconductor product depend on its quality grade, as indicated below.
   Customers must check the quality grade of each semiconductor product before using it in a particular
   application.
  - "Standard": Computers, office equipment, communications equipment, test and measurement equipment, audio and visual equipment, home electronic appliances, machine tools, personal electronic equipment and industrial robots
  - "Special": Transportation equipment (automobiles, trains, ships, etc.), traffic control systems, anti-disaster systems, anti-crime systems, safety equipment and medical equipment (not specifically designed for life support)
  - "Specific": Aircraft, aerospace equipment, submersible repeaters, nuclear reactor control systems, life support systems and medical equipment for life support, etc.

The quality grade of NEC semiconductor products is "Standard" unless otherwise expressly specified in NEC's data sheets or data books, etc. If customers wish to use NEC semiconductor products in applications not intended by NEC, they must contact an NEC sales representative in advance to determine NEC's willingness to support a given application.

(Note)

(1) "NEC" as used in this statement means NEC Corporation and also includes its majority-owned subsidiaries.
 (2) "NEC semiconductor products" means any semiconductor product developed or manufactured by or for NEC (as defined above).